

Iron(I) in Negishi Cross-Coupling Reactions

Christopher J. Adams,[†] Robin B. Bedford,^{*,†} Emma Carter,[‡] Nicholas J. Gower,[†] Mairi F. Haddow,[†] Jeremy N. Harvey,[†] Michael Huwe,[†] M. Ángeles Cartes,[§] Stephen M. Mansell,[†] Carla Mendoza,[†] Damien M. Murphy,[‡] Emily C. Neeve,[†] and Joshua Nunn[†]

[†]School of Chemistry, University of Bristol, Cantock's Close, Bristol BS8 1TS, U.K.

[‡]School of Chemistry, Cardiff University, Main Building, Park Place, Cardiff CF10 3TB, U.K.

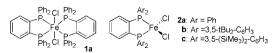
[§]Instituto de Investigaciones Químicas, CSIC, Universidad de Sevilla, c/Américo Vespucio 49, 41092 Sevilla, Spain

Supporting Information

ABSTRACT: Herein we demonstrate both the importance of Fe(I) in Negishi cross-coupling reactions with arylzinc reagents and the isolation of catalytically competent Fe(I) intermediates. These complexes, [FeX-(dpbz)₂] [X = 4-tolyl (7), Cl (8a), Br (8b); dpbz = 1,2bis(diphenylphosphino)benzene], were characterized by crystallography and tested for activity in representative reactions. The complexes are low-spin with no significant spin density on the ligands. While complex 8b shows performance consistent with an on-cycle intermediate, it seems that 7 is an off-cycle species.

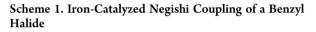
The explosion in interest in iron-catalyzed cross-coupling reactions over the past decade^{1,2} means there is a growing need to understand the basic mechanisms of these processes, not least to identify the oxidation states of active iron intermediates. Suggested candidates for the lowest oxidation states accessible to iron range from Fe(II) through to Fe(-II).^{3,4} Kochi suggested the potential intermediacy of Fe(I) over 40 years ago,⁵ and recent indirect evidence in favor of this was provided by Norrby and coworkers on the basis of mechanistic and computational studies.⁶ Conversely, Fürstner and co-workers concluded that while Fe(I) is accessible in the allylation of ArMgX, reactions with a model iron(I) complex are too slow to account for the activity, and they suggested an Fe(-II)/Fe(0) manifold instead.^{4c,7} Here we demonstrate that Fe(I) is the lowest kinetically reasonable oxidation state in a representative Negishi cross-coupling reaction and report the isolation of catalytically relevant iron(I) complexes.

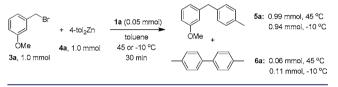
The Negishi coupling of benzyl halides with diarylzinc reagents catalyzed by the preformed iron(II) precursor **1a** was chosen for this study first because the reactions are robust and highly reproducible, and thus amenable to mechanistic study, and second because complex **1a** and the related complexes **2** have shown excellent activity in a range of C–C bond-forming reactions.^{8–13}



The reactions of benzyl bromide 3a with 4-tol₂Zn (4a) catalyzed by 1a at both 45 and -10 °C gave not only high yields

of the cross-coupled product 5a but also small amounts of 4,4'-bitolyl (6a) (Scheme 1), which was formed very early in the





reactions [see Figure S1 in the Supporting Information (SI) for reaction progress against time].^{14,15} The formation of bitolyl is a reductive process, liberating two electrons per molecule formed, so it is tempting to conclude that the amounts of bitolyl produced directly correspond to a reduction of the precatalyst **1a** to iron species with average oxidation states of Fe(0) and Fe(–II), respectively. However, reversible redox couples, with the benzyl halide acting as a reoxidant, could also lead to some bitolyl formation, thereby making it difficult to deduce the average oxidation state merely from the amount of bitolyl formed in these reactions.

To circumvent this problem, the reaction was repeated at various temperatures in the *absence* of the electrophile 3a, as this should give a clear indication of both the average oxidation states accessible under the reaction conditions and, more importantly, whether these oxidation states are accessed fast enough to be relevant in catalysis (Figure 1). It was immediately apparent that at all four temperatures the reduction of Fe(II) to Fe(I) was fast, occurring before the first samples were taken. After this point, further reduction occurred at a much lower, temperaturedependent rate, with the reaction run at 45 °C producing ~0.1 mmol of bitolyl after 15 min. Interestingly this corresponds to an average iron oxidation state of Fe(-II), consistent with Fürstner's suggestion.⁴ However, the reductions to oxidation states below Fe(I) appear to be far too slow for them to be involved in the catalytic cycles of the reactions in Scheme 1: turnover leading to at least 50% conversion of substrate was observed in a time shorter than that needed for further reduction in the experiments in Figure 1.¹⁶

Received: April 4, 2012 Published: June 13, 2012

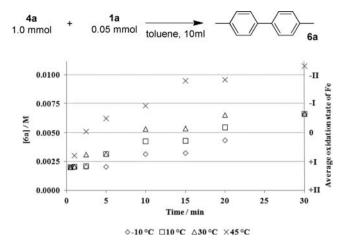
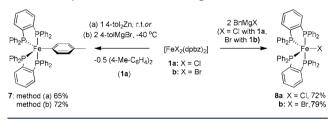


Figure 1. Formation of bitolyl from the reaction of 1a and excess 4a at various temperatures and the corresponding average oxidation state of iron.

Fe(I) is one of the more unusual oxidation states of iron, particularly for mononuclear complexes, which can show unusual reactivity, such as the cleavage and coupling of carbon dioxide¹⁷ and the catalytic N–N coupling of aryl azides.¹⁸ Accordingly, isolating catalytic robust potential intermediates became the next focus of our attention.

What are the likely structures of active Fe(I) intermediates in this Negishi reaction? Two obvious candidates are [Fe(ptol)(dpbz)₂] (7) [dpbz = 1,2-bis(diphenylphosphino)benzene] and [FeX(dpbz)₂] (8) (X = Cl, Br). The reaction of 1a with either 4a at room temperature or 4-tolMgBr at -40 °C furnished complex 7 in good yield (Scheme 2). The formation of 7 was

Scheme 2. Synthesis of Iron(I) Complexes



accompanied by the liberation of exactly 0.5 equiv of 6a, consistent with reduction of the Fe(II) precursor 1a to Fe(I). Somewhat fortuitously, we were able to isolate the halide complexes 8a and 8b by the reaction of 1a or its bromide counterpart 1b with excess BnMgX (X = Cl or Br, respectively). All three of these Fe(I) complexes are highly air-sensitive red compounds.¹⁹ Complex 7 is thermally robust: heating it in toluene at 100 °C for 60 min in the absence of 4a gave no color change and no formation of 6a.

The X-ray crystal structures of these three complexes were determined and are shown in Figure 2.¹⁴ They display distorted trigonal-bipyramidal geometries with the unique ligand (tolyl or halide) in the equatorial plane. The equatorial planes are tilted by 10.4–11.1° from ideal, while the P_{eq} –Fe– P_{eq} bond angles are more compressed and the P_{eq} –Fe–X angles more obtuse than ideal.²⁰ Isolated Fe(I)–aryl complexes are very rare,²¹ and none of those reported to date are supported solely by phosphine ligands. The Fe–C bond in complex 7 [2.048(2) Å] is in the range of those reported for structurally characterized Fe(I)–aryl complexes (2.029–2.048 Å).^{21a,b,d} Similarly, there are very few

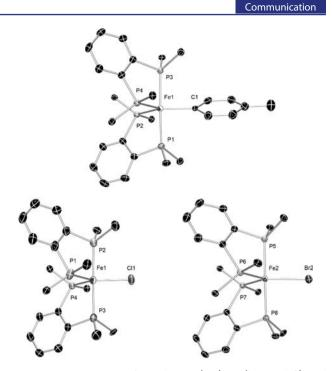


Figure 2. X-ray structures of complexes 7 (top), **8a** (bottom left), and **8b** (bottom right, one of two independent molecules), with the solvate molecules and all but the C_{ipso} atoms of the PPh₂ phenyl residues omitted for clarity. The thermal ellipsoids are set at 50% probability.¹⁴

reported structures for iron(I) halides,²² and again, none are supported by only phosphine ligands.

The solution magnetic moment (μ_{obs}) of 7 was determined to be 1.8 μ_B at room temperature,²³ while the solid-state μ_{obs} of complexes 8a and 8b were determined to be 1.9 and 1.8 μ_B at room temperature, consistent with low-spin (S = 1/2) fivecoordinate iron(I) centers. The fact that organometallic Fe(I) compounds are rather rare, coupled with the apparent privileged position of phenylene-based bis(phosphines) in iron-catalyzed cross-coupling reactions,⁸⁻¹² led us to question whether the unpaired electron is genuinely associated with the metal center or is instead delocalized across the ligands as seen in recently reported, nominally iron(I) complexes with extended conjugated pyridine-based ligands.²⁴

The left panel in Figure 3 shows the EPR spectrum of 7 recorded at 10 K and its simulation.¹⁴ The spin Hamiltonian

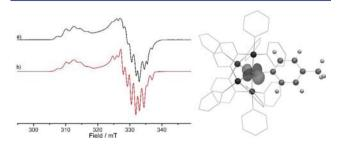


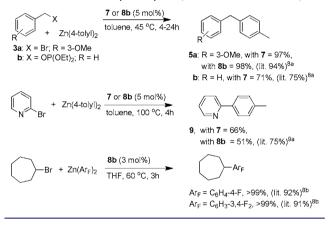
Figure 3. (left) X-band continuous-wave EPR spectrum of 7 recorded at 10 K in THF: (a) experimental; (b) simulated. (right) Calculated SOMO of low-spin complex 7, with the phosphine ligand residues shown in wireframe.¹⁴

parameters used in the simulation (Table S2 in the SI) are in good agreement with the theoretical calculations based on a low-spin (S = 1/2) Fe(I) center.¹⁴ Similarly, a density functional theory (DFT) analysis of the ground-state structure of 7 returned

a geometry and electronic structure consistent with low-spin Fe(I) character (Figure 3, right).¹⁴ The Mulliken spin density corresponding to the unpaired electron is mostly located on Fe (0.88), with very small contributions from the ligating P and C atoms and the other ligand atoms. DFT calculations on 8a and 8b gave very similar structures and singly occupied molecular orbitals (SOMOs) (Figure S8), with 0.87 and 0.88 of the unpaired electron located on the iron center, respectively.¹⁴

Importantly, solutions of both 7 and **8b** proved to be catalytically competent, showing productivities similar to that of the precatalyst **1a** both in representative cross-coupling reactions of ditolylzinc with benzyl halides, benzyl phosphates, and 2-pyridyl halides under our previously reported conditions^{8a} and in the reactions of cycloheptyl bromide with fluoroarylzinc reagents as reported by Nakamura (Scheme 3).^{8b}

Scheme 3. Representative Cross-Coupling Reactions Catalyzed by 7 (Prepared in Situ) or 8b Compared with the Same Reactions Catalyzed by 1a (Values in Parentheses)



The reaction profile of the coupling of 3a with 4a at -10 °C catalyzed by 8b is essentially identical to that catalyzed by 1a.²⁵ This is consistent with the existence of a common intermediate, and the best explanation for this is that 1a is very rapidly reduced to 8b in situ, with the latter being an active on-cycle species. In contrast, 7 showed a reaction rate about 5 times lower than that of 1a, indicating that it is most likely an off-cycle species.²⁶

In summary, we have shown that when the precatalyst 1a is used for cross-coupling reactions of benzyl halides with arylzinc reagents, Fe(I) appears to be the lowest kinetically relevant oxidation state. We are currently undertaking a detailed investigation of the mechanism of the iron-catalyzed Negishi reaction, not least to explain the unusual apparent second-order dependence on the precatalyst,¹⁵ which implies a significantly more complex mechanism than we previously supposed,^{8a,9a} and to elucidate the precise roles of the Fe(I) intermediates. Furthermore, we are exploring the possible relevance of our results to iron cross-coupling catalysis using other ligands and other nucleophiles.

ASSOCIATED CONTENT

Supporting Information

Experimental and computational details, kinetic data, EPR spectra, crystallographic information (CIF), and reactivity of complex 7. This material is available free of charge via the Internet at http://pubs.acs.org.

AUTHOR INFORMATION

Corresponding Author

r.bedford@bristol.ac.uk

Notes

The authors declare no competing financial interest.

ACKNOWLEDGMENTS

We thank the EPSRC and Pfizer for funding under the collaborative EPSRC Programme for Synthetic Organic Chemistry with AZ–GSK–Pfizer (E.C.N.), the EPSRC for student support (N.J.G., J.N.), and CSIC (I3P and JAE Programs) for predoctoral support (M.A.C.). We thank Professor Guy Lloyd-Jones at Bristol for stimulating and useful discussions.

REFERENCES

(1) For recent reviews, see: (a) Nakamura, E.; Yoshikai, N. J. Org. Chem. 2010, 75, 6061. (b) Czaplik, W. M.; Mayer, M.; Cvengroš, J.; von Wangelin, A. J. ChemSusChem 2009, 2, 396. (c) Sherry, B. D.; Fürstner, A. Acc. Chem. Res. 2008, 41, 1500. (d) Bolm, C.; Legros, J.; Le Paih, J.; Zani, L. Chem. Rev. 2004, 104, 6217.

(2) Iron Catalysis in Organic Chemistry; Plietker, B., Ed.; Wiley-VCH: Weinheim, Germany, 2008.

(3) For an example of proposed Fe(II) intermediates, see: Noda, D.; Sunada, Y.; Hatakeyama, T.; Nakamura, M.; Nagashima, H. *J. Am. Chem. Soc.* **2009**, *131*, 6078.

(4) For the suggested intermediacy of Fe(-II), see: (a) Fürstner, A.; Leitner, A. Angew. Chem., Int. Ed. 2002, 41, 609. (b) Fürstner, A.; Leitner, A.; Méndez, M.; Krause, H. J. Am. Chem. Soc. 2002, 124, 13856.
(c) Fürstner, A.; Martin, R.; Krause, H.; Seidel, G.; Goddard, R.; Lehmann, C. W. J. Am. Chem. Soc. 2008, 130, 8773.

(5) (a) Tamura, M.; Kochi, J. K. J. Am. Chem. Soc. 1971, 93, 1487.
(b) Tamura, M.; Kochi, J. J. Organomet. Chem. 1971, 31, 289.
(c) Tamura, M.; Kochi, J. K. Bull. Chem. Soc. Jpn. 1971, 44, 3063.

(6) Kleimark, J.; Hedström, A.; Larsson, P.-F.; Johansson, C.; Norrby, P.-O. *ChemCatChem* **2009**, *1*, 152.

(7) In this case, the model complexes contained ligands (Cp or Cp*) that were markedly different from those in the most active precatalyst, $[Fe(ethene)_4]^{2-}$, making direct comparison problematic. Under the conditions used for the comparison (-30 °C), all of the complexes with Cp or Cp* ligands performed poorly, irrespective of oxidation state. See ref 4c.

(8) For use with arylzinc reagents, see ref 9a and: (a) Bedford, R. B.; Huwe, M.; Wilkinson, M. C. *Chem. Commun.* **2009**, 600. (b) Hatakeyama, T.; Kondo, Y.; Fujiwara, Y.; Takaya, H.; Ito, S.; Nakamura, E.; Nakamura, M. *Chem. Commun.* **2009**, 1216.

(9) For use with arylboron reagents, see: (a) Bedford, R. B.; Hall, M. A.; Hodges, G. R.; Huwe, M.; Wilkinson, M. C. *Chem. Commun.* **2009**, 6430. (b) Hatakeyama, T.; Hashimoto, T.; Kondo, Y.; Fujiwara, Y.; Seike, H.; Takaya, H.; Tamada, Y.; Ono, T.; Nakamura, M. *J. Am. Chem. Soc.* **2010**, *132*, 10674.

(10) For Al-based nucleophiles, see: Kawamura, S.; Ishizuka, K.; Takaya, H.; Nakamura, M. *Chem. Commun.* **2010**, *46*, 6054.

(11) For alkynylation of alkyl halides, see: Hatakeyama, T.; Okada, Y.; Yoshimoto, Y.; Nakamura, M. Angew. Chem., Int. Ed. **2011**, 50, 10973.

(12) For use with aryl Grignard reagents, see: Hatakeyama, T.; Fujiwara, Y.-i.; Okada, Y.; Itoh, T.; Hashimoto, T.; Kawamura, S.; Ogata, K.; Takaya, H.; Nakamura, M. *Chem. Lett.* **2011**, *40*, 1030.

(13) Complex 1a is now commercially available from Sigma-Aldrich.(14) See the SI for details.

(15) At -10 °C with pretreatment of 1a with 4a, the reaction was sufficiently slow to allow us to determine the empirical rate law for the catalytic reaction: d[5a]/dt = k[1a]^{(1.9\pm0.3)}[3a]^{(1.15\pm0.1)}[4a]^{(1.3\pm0.1)}. The possibility that the second-order dependence in catalyst is actually due to dissociation of the phosphine was negated by the observation that the reaction is zeroth-order in added dpbz. Repeating the reaction without pretreatment of 1a with 4a gave a far higher rate of reaction over the first

Journal of the American Chemical Society

2.5 min, after which time the reaction slowed enormously (see Figure S6). Under these conditions, an accurate determination of the rate law using sampling techniques proved difficult, but the data obtained were broadly consistent with the empirical rate law determined above. See the SI for kinetic data.

(16) We observed 50% conversion to product after \sim 20 s and 12 min in catalytic reactions run at 45 and -10 °C, respectively (compare Figure 1 with Figure S1).

(17) Lu, C. C.; Saouma, C. T.; Day, M. W.; Peters, J. C. J. Am. Chem. Soc. 2007, 129, 4.

(18) Mankad, N. P.; Müller, P.; Peters, J. C. J. Am. Chem. Soc. 2010, 132, 4083.

(19) The red color was the same as that observed in the vast majority of catalytic reactions undertaken using 1a as a precatalyst here and in refs 8a and 9a. The remainder are reddish-brown.

(20) The bite angle and distortions from ideal trigonal-bipyramidal geometry are remarkably similar to those observed in the previously reported isoelectronic cobalt(II) complex $[CoCl(dppe)_2]$ SnCl₃·C₆H₅Cl. See: Stalick, J. K.; Corfield, P. W. R.; Meek, D. W. *Inorg. Chem.* **1973**, *12*, 1668.

(21) (a) Ni, C.; Ellis, B. D.; Fettinger, J. C.; Long, G. J.; Power, P. P. *Chem. Commun.* **2008**, 1014. (b) Nguyen, T.; Merrill, W. A.; Ni, C.; Lei, H.; Fettinger, J. C.; Ellis, B. D.; Long, G. J.; Brynda, M.; Power, P. P. *Angew. Chem., Int. Ed.* **2008**, 47, 9115. (c) Ni, C.; Fettinger, J. C.; Long, G. J.; Brynda, M.; Power, P. P. *Chem. Commun.* **2008**, 6045. (d) Ni, C.; Ellis, B. D.; Stich, T. A.; Fettinger, J. C.; Long, G. J.; Britt, R. D.; Power, P. P. *Dalton Trans.* **2009**, 5401.

(22) Bouwkamp, M. W.; Bart, S. C.; Hawrelak, E. J.; Trovitch, R. J.; Lobkovsky, E.; Chirik, P. J. Chem. Commun. 2005, 3406.

(23) Evans' method was used. See: Evans, D. F. J. Chem. Soc. 1959, 2003.

(24) (a) Bart, S. C.; Chłopek, K.; Bill, E.; Bouwkamp, M. W.; Lobkovsky, E.; Neese, F.; Wieghardt, K.; Chirik, P. J. *J. Am. Chem. Soc.* **2006**, *128*, 13901. (b) Irwin, M.; Jenkins, R. K.; Denning, M. S.; Krämer, T.; Grandjean, F.; Long, G. J.; Herchel, R.; McGrady, J. E.; Goicoechea, J. M. *Inorg. Chem.* **2010**, *49*, 6160.

(25) See Figure S11 for the reaction profiles.

(26) The off-cycle nature of 7 was further indicated by preliminary mechanistic studies on the basis of both its catalytic and stoichiometric reactions with **3a**, **4a**, and related substrates; these are discussed in detail in the SI.

dx.doi.org/10.1021/ja303250t | J. Am. Chem. Soc. 2012, 134, 10333-10336